

COVER WITH STROKE LIMITER AND DIRECTIONAL CONTROL VALVE

Model: CVC*TS*

Ref. No. D62000 Release 11 / 2014

ENGINEERING - 1 of 2

A Polyhydron Group Company

Description

The Covers with Stroke limiter model CVC*TS* are designed to hold polyhydron make Cartridge valves model CV*** in cavities machined as per ISO 7368, and provide facility to control the oil flow passing through these cartridges by electrical signal.


The flow passing through the cartridge is controlled by controlling the opening of the poppet by means of a Stroke limiter screw provided in the cover . The throttling is effective in either directions.

Clockwise rotation of the Stroke Throttle screw will decrease the flow passage, thereby decreasing the flow.

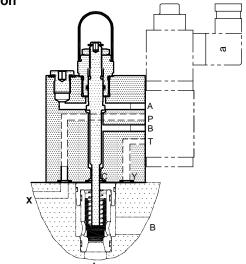
A check nut is provided to lock the Throttle Screw in its position.

A soft rubber cap prevents accidental damage to the Throttling Screw.

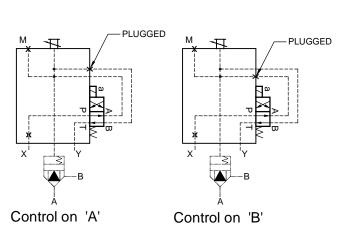
These Stroke limiters are more effective with cartridges having poppet with cushion nose.



Section



Hydraulic symbol



Technical specifications

Mounting interface As per ISO 7368

Working pressure 350 bar Hydraulic interface Mineral oil. Temperature range -20 to +80°C. Viscosity range 10 cSt to 380 cSt.

Fluid cleanliness required ISO 4406 20/18/15 or better.

78-80, Machhe Industrial Estate, Machhe, Belgaum - 590 014. INDIA.

: +91-(0)831- 2411001 : +91-(0)831- 2411002 Fax E-mail: polyhydron@gmail.com

Website: www.polyhydron.com

Unit dimensions

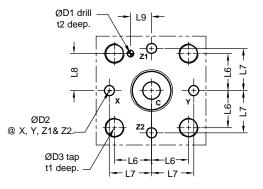
Dimensions in mm.

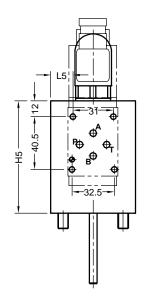


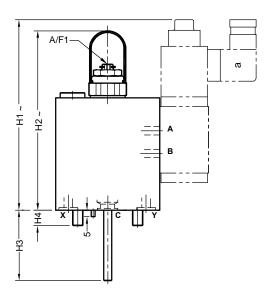
Notes:

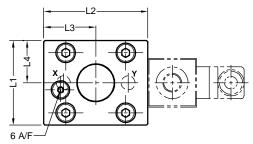
- 1. Cover fixing S.H.C Screws are **OUT OF SCOPE OF SUPPLY**.
- 2. Mounting interface for Soln. D.C.V as per ISO 4401-03-02.

Cover mounting interface as per ISO 7368.



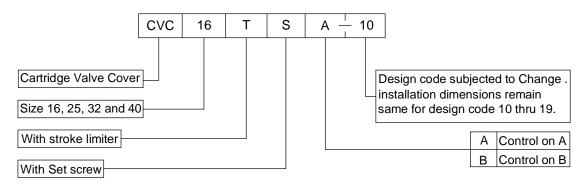






Size	Mass Kg. apprx	L1	L2	L3	L4	L5	L6	L7	L8	L9	H1	H2	НЗ	H4	H5	ØD1	ØD2 max	ØD3	t1	t2	A/F1	*M. 4 nos. Cover fixing S.H.C. Screw (Class 12.9)	Tightening Torque.
16	3.7	65	80	40	32.5	17	23	25	23	10.5	156	138	35.2	12	86	4	4	M8	14	10	4	M8 x 90 Long	39 Nm
25	5.3	85	85	42.5	42.5	26	29	33	29	16	160	145	53	18	90	6	6	M12	20	10	4	M12 x 100 Long	135 Nm
32	7.5	102	102	51	51	31.5	35	41	35	17	160	156	59	24	90	6	8	M16	26	10	8	M16 x 100 Long	330 Nm
40	11	125	125	62.5	62.5	37.5	42.5	50	42.5	23	160	156	66	30	90	6	10	M20	33	10	8	M20 x 100 Long	650 Nm

Ordering code



Note: Solenoid (refer spool type) to be ordered seperately.

